



Website: https://www.shoalhavenmarine.com.au/

29 Browns Road Nowra NSW 2541



300 HP SeaPro Verado

POA

Specifications

Boat Details

Price POA Boat Brand Mercury Model 300 HP Length 0.00

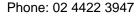
Year 2020 Category Boat Engines and Outboards

Hull Style Hull Type
Power Type Stock Number 0

Condition New State New South Wales

Suburb SOUTH NOWRA Engine Make Mercury

Disclaimer





Website: https://www.shoalhavenmarine.com.au/

29 Browns Road Nowra NSW 2541

Description

The new Mercury V-8 SeaPro outboard models bring more of everything to the job—more displacement, more power, more efficiency and more durability. The impressive muscle of our new V-8 4.6-litre powerhead is specifically designed for commercial duty and delivers our best-ever fuel economy and FourStroke performance. The combination of ample torque and low weight makes these engines ideal for heavily-loaded boats. Guaranteed to do its job, so you can do yours. The SeaPro Verado is available with joystick piloting (optional), electro-hydraulic power steering, and Mercury's Advanced MidSection (AMS). The Advanced MidSection virtually eliminates vibration from being transmitted to the boat, while joystick piloting provides maximum control and maneuverability. Mercury SeaPro FourStroke models come with a 2+1=3 year commercial factory warranty. ENGINE DETAILS

Ideal for commercial fishing, commercial workboats and law-enforcement boats. Available with joystick piloting, electro-hydraulic power steering, and Mercury's Advanced MidSection (AMS). The Advanced MidSection virtually eliminates vibration from being transmitted to the boat, while joystick piloting provides maximum control and maneuverability.SPECIFICATIONS - 300 AMS

HP / kW

• 300/224

Engine type

• V-8

MidSection

Advanced MidSection (AMS)

Displacement (CID/CC)

• 279 CID

Displacement (L)

• 4.6L

Cylinder Configuration

• V-8 [64 degree] with Dual Overhead Cam [DOHC] and 32-valves

Full throttle RPM

• 4800-5600

Air induction

• Performance-Tuned Long-Runner Intake Manifold

Fuel induction system

• Electronic Fuel Injection (EFI) Computer Controlled with Advanced Range Optimization

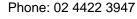
Alternator amp / Watt

• 115-amp (1449 Watt) with Idle Charge

Recommended fuel

Disclaimer

Our company offers the details of this vessel in good faith but cannot guarantee or warrant the accuracy of this information nor warrant the condition of the vessel. A buyer should instruct his agents and/or surveyors to investigate such details buyer desires validated. This vessel is offered subject to prior sale, price change or withdrawal without notice.





Website: https://www.shoalhavenmarine.com.au/

29 Browns Road Nowra NSW 2541

• Unleaded Regular 87 Octane Minimum (R+M/2) or 90 RON 10% Ethanol Maximum

Recommended oil

• NMMA Certified FCW SAE 25W-40 (Optional 10W-30 for Cold Conditions)

Engine protection operator warning system

• SmartCraft Engine Guardian

Compatible with SmartCraft digital technology

Yes

Starting

• Electric Start with SmartStart Protection

Controls

• Digital Throttle & Shift (DTS)

Steering

- · Electro-hydraulic power steering
- Joystick Piloting for Outboards

Shaft length

- 20" / 508 mm
- 25" / 635 mm
- 30" / 762 mm

Gearcase ratio

• 1.75:1

Dry weight *Lightest model available

• 600 lbs / 272 kgs

CARB star rating

• 3

Bore and stroke

• 3.6 in x 3.4 in / 92 mm x 86 mm

Ignition

• SmartCraft PCM 112 Digital Inductive

Cooling system

• Water-cooled with thermostat

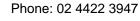
Gear shift

• F-N-R

Gearcase options

Disclaimer

Our company offers the details of this vessel in good faith but cannot guarantee or warrant the accuracy of this information nor warrant the condition of the vessel. A buyer should instruct his agents and/or surveyors to investigate such details buyer desires validated. This vessel is offered subject to prior sale, price change or withdrawal without notice.





Website: https://www.shoalhavenmarine.com.au/

29 Browns Road Nowra NSW 2541

• 5.44"

Trim system

• Power trim and tilt

Exhaust system

• Through prop

Counter Rotation

Available

Color

Phantom Black

Lubrication system

• Integrated wet sump

Oil Capacity

• 7.0 Quarts / 6.6 Liters

Maximum Trim Range

• 20° (-6° to 14°)

Maximum Tilt Range

• 73° (-6° to 67°)

Engine Details

Engine Make Mercury
Displacement 4.6
Horse Power 300

Disclaimer